# **Mounting Methods**

KILOVAC "stacked ceramic" series relays can be easily mounted in any of the several ways shown below. The relay base should be mounted to a ground

potential for high voltage applications. KILOVAC relays are not position sensitive and can be mounted in any orientation.

#### **Optional Coil Turret Terminals** for PD5, PD10; K41, K43 Types

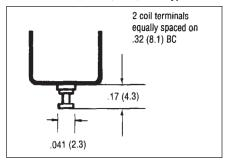


Figure 1.

#### Standard Flange Mounting

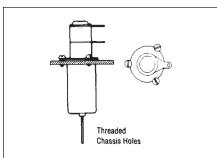


Figure 2.

#### **Optional Flange Mounting for K44**

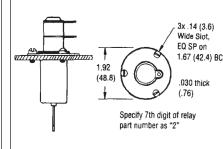


Figure 3.

### **Optional Flange Mounting for** PD5, PD10; K40, K41, K43 and K45 types

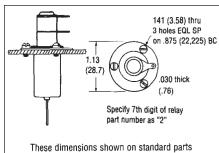


Figure 4.

## **Spring Clip Mounting**

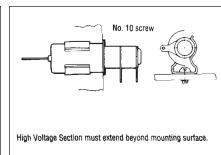


Figure 5. **Seastrom Manufacturing** (800/447-3927 or 208/737-4300) Part Number 4502-53-50-2N or similar.

#### Strap Mounting

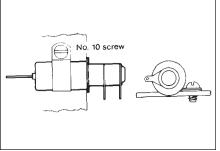


Figure 6. **Adel Fasteners** 9320010 (stainless & silicone) 9320002 (carbon steel & neoprene)

Dimensions are in millimeters

unless otherwise specified.

For factory-direct application assistance, dial 800-253-4560, ext. 2055, or 805-220-2055.

KILOVAC High Voltage Relays